

# Measuring progress at Beal

BEAL

# **Assessment and reports**

Over the course of the year, parents/carers will receive **3 reports**:

- 1) Autumn Progress Report academic progress in each subject
- 2) Spring Progress Report academic progress in each subject
- 3) Summer Progress Report academic progress in each subject

Always discuss progress reports with your child. Please contact your child's form tutor if you have any questions.



#### **Attendance and Achievement/Behaviour Points**

All reports will give you information about your child's attendance as a percentage and at KS3 and KS4 the number of achievement and behaviour points your child has received.

|                  | real / Autumn Term   | Progress Report    |
|------------------|--|--------------------|
| Name             | A Student  | Form Reg           |
| Attendance       | A Student has attended school for 98.00% of the possible sessions this academic year so far. |                    |
| Achievement Poin | its 100  | Behaviour Points 0 |

Voor 7 Autumn Torm Brogross Bonord

Please note that if a report is generated early in the academic year, i.e. the Autumn Term Progress Report, a few absences will have a big impact on overall attendance.



BEAL

### **Academic progress reports**

**KS3** - Students are given a BMAT KS3 level for each subject they study demonstrating their current level of attainment. There is a letter following the level. A level followed by an A e.g. Level 4A indicates that a student is at the top of that level, e.g. a high Level 4. A level followed by a C, e.g. Level 4C indicates that a student is at the lower end of that descriptor, e.g. a low Level 4.

Please note that BMAT KS3 levels are not the same as GCSE grades.

#### At KS4 and KS5 students are assessed in relation to their personalised end of year target.

**KS4** - If a student studies both BTEC and GCSE subjects, they will have a separate target for both qualifications. A .3 target e.g. 6.3 indicates that a student is on their way to achieving the lower end of this grade, whereas a .8 target indicates that a student is on their way to achieving the higher end of this grade.

**A-level** - A Level target grades are a letter (A-E) followed by a number (1-3). A letter followed by a 1 e.g. B1 indicates that a student should be on their way to achieving the top of that grade, e.g. a high B. A letter followed by a 3, e.g. B3 indicates that a student is on their way to achieving the lower end of that grade, e.g. a low B.

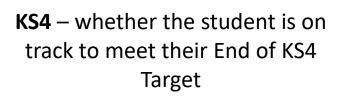
At all key stages students will also be given a target for improvement for each subject they study.

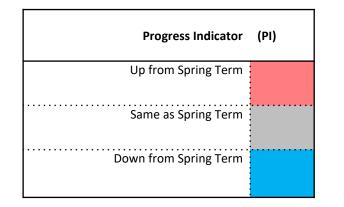


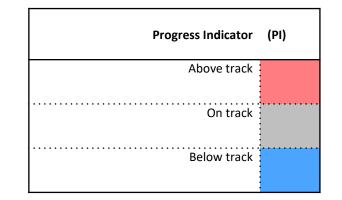
# **Academic progress reports**

At all key stages academic progress reports will be colours coded to show your child's progress as well as their attainment.

**KS3** – student progress in terms of previous BMAT level reported









Red demonstrates that a student is making progress on or 'above' their expected target

Grey demonstrates that a student is 'making progress slightly below their expected target

Blue demonstrates that a student is making progress significantly 'below' their expected target

